ا**لبنك التجاري للخدمات المالية (ذ.م.م.)** ص.ب ٢٣٢٣، الدوحة، قطر هاتف: ٩٧٢٢ ع٩٧٤ + فاكس : ٩٧٧٨ ع٩٤٤ ع٩٧٨+



October 31, 2022

GLOBAL MARKETS

Indices	Closing	Cha	nge	Perforn	nance
indices	Level	Value	(%)	MTD (%)	YTD (%)
Global					
S&P 500	3,901.1	93.8	2.5	8.8	(18.2)
Dow Jones Ind. Average	32,861.8	828.5	2.6	14.4	(9.6)
Nasdaq 100	11,546.2	354.6	3.2	5.2	(29.3)
FTSE 100	7,047.7	(26.0)	(0.4)	2.2	(4.6)
DAX 30	13,243.3	32.1	0.2	9.3	(16.6)
CAC 40	6,273.1	29.0	0.5	8.9	(12.3)
BIST 100	3,879.0	(55.5)	(1.4)	22.0	108.8
Nikkei	27,105.2	(240.0)	(0.9)	4.5	(5.9)
Hang Seng	14,863.1	(564.9)	(3.7)	(13.7)	(36.5)
Shanghai Composite	2,915.9	(67.0)	(2.3)	(3.6)	(19.9)
BSE Sensex	59,959.9	203.0	0.3	4.4	2.9
GCC					
QE Index	12,251.4	(10.9)	(0.1)	(3.4)	5.5
Saudi Arabia (TASI)	11,632.3	(77.2)	(0.7)	2.7	3.8
UAE (ADX)	10,286.9	NA	NA	5.5	21.2
UAE (DFM)	3,349.3	NA	NA	0.3	4.8
Kuwait (KSE)	7,282.9	51.8	0.7	1.8	2.7
Oman (MSM)	4,379.3	(21.7)	(0.5)	(2.8)	6.6
Bahrain (BAX)	1,863.8	0.0	0.0	(1.0)	3.7
MSCI GCC	757.2	(0.9)	(0.1)	2.4	2.4
Dow Jones Islamic	4,751.7	63.5	1.4	5.2	(26.4
Commodity					
Brent (USD/bbl)	95.8	(1.2)	(1.2)	8.9	23.1
WTI (USD/bbl)	87.9	(1.2)	(1.3)	10.6	16.9
Natural Gas (USD/mmBTU)	5.7	0.5	9.6	(16.0)	52.4
Gold Spot (USD/t oz.)	1,639.6	(21.1)	(1.3)	(1.4)	(10.3
Copper (USD/lb)	3.5	(0.2)	(4.4)	0.7	(22.2)
Source: Refinitiv Eikon					

QATAR MARKET OVERVIEW

•				
GCC Fundamentals	P/E (x)	P/B (x)	Dividend Yield (%)	Value Traded (USD mn)
Qatar All Share	13.8	1.5	3.6	176.9
DSM 20	13.7	1.5	3.7	158.8
Saudi Arabia (TASI)	17.9	2.7	2.9	1,829.9
UAE (ADX)	19.4	2.9	2.0	359.4
UAE (DFM)	9.0	1.1	3.2	76.7
Kuwait (KSE)	12.6	1.7	2.8	159.4
Oman (MSM)	12.0	0.8	4.8	2.2
Bahrain (BAX)	7.1	1.0	0.0	0.5

Source:	Refinitiv	Eikon

Qatar Trading Activity	Close	1D Ch	ange	Perfor	mance	Vol.	P/E
	Price	Value	(%)	YTD (%)	YoY (%)	('000)	TTM
Top Gainers							
MANNAI CORP	7.8	0.4	5.9	64.3	65.3	1,436.9	NA
DOHA INS CO	2.1	0.1	3.2	8.7	7.4	31.3	11.2
BALADNA COMPAN	1.6	0.1	3.1	13.6	5.3	6,629.5	35.6
GULF INTR SERV	1.9	0.1	2.8	8.4	(0.4)	12,763.2	12.4
QLM LIFE	5.2	0.1	2.4	2.3	2.8	13.5	19.1
Top Losers							
DLALA' BROKERA	1.7	(0.1)	(5.9)	(10.4)	(26.3)	783.9	42.7
QATAR NAVIGATI	10.2	(0.3)	(3.0)	33.3	34.0	1,625.1	12.6
MEDICARE GROUP	6.9	(0.2)	(2.5)	(19.3)	(19.7)	56.4	23.7
AAMAL HOLDING	1.1	(0.0)	(1.9)	4.1	2.5	4,08,228.2	20.1
INDUSTRIES QAT	15.7	(0.2)	(1.1)	1.2	(3.3)	2,238.7	10.0

Source: Refinitiv Eikon; Note: Prices are in local currency.

MARKET COMMENTARY

Global

A robust, broad-based rally sent Wall Street to a sharply higher close on Friday as encouraging economic data and a sunnier earnings outlook fueled investor risk appetite ahead of next week's much-anticipated two-day policy meeting of the Federal Reserve. The DJIA rose 2.6%, the S&P 500 gained 2.5% and the Nasdaq 100 added 3.2%.

European shares closed higher, as upbeat cues from Wall Street helped offset early losses emanating from weaker commodity prices and mixed earnings reports, the pan-European STOXX 600 index rose as the session wore on, closing up 0.1% at a fresh five-week high.

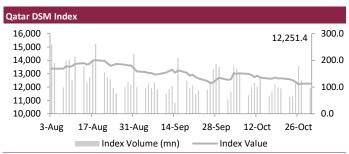
Japan's Nikkei share index lost 0.9% as weakness on Wall Street and some poor domestic earnings results took a toll on sentiment. China stocks fell, as COVID-19 flare-ups added to concerns of a dim economic outlook, amid fears that growth will be sacrificed for ideology-driven policies under President Xi Jinping's new leadership team.

GCC

Saudi Arabian shares extended losses on Sunday, weakened by disappointing corporate earnings, volatile energy markets and the expectation the US Federal Reserve will hike interest rates next week. The benchmark index in Saudi Arabia declined 0.7%, pulled down by a 2% drop in SABIC Industries shares after the company reported a lower quarterly profit. No trading happened in Dubai and Abu Dhabi stock markets as the exchange remained closed.

Oatar

Qatar benchmark index finished 0.1% lower, hit by Dlala Brokerage & Investment Holding (-5.9%) and Qatar Navigation (-3%) were the top losers of the day. Out of the 45 traded stocks, 25 advanced, 16 declined and 4 remained unchanged. Total traded volume in the market was higher than the previous trading session. The Insurance index and the Consumer Goods and Services index advanced 0.6% while the Transportation index down 1.3%.



Source: Refinitiv Eikon

QE Sector Indices	Closing Level	1D Change (%)
Banks & Financial Services	5,098.6	0.0
Consumer Goods & Services	8,644.7	0.6
Industrials	4,333.3	(0.3)
Insurance	2,403.3	0.6
Real Estate	1,817.0	0.1
Telecoms	1,346.2	0.3
Transportation	4,593.6	(1.3)

Qatar Trading Summary	Buy (%)	Sell (%)
Qatari Individuals	16.1	23.9
Qatari Institutions	63.1	65.9
Qatari – Total	79.2	89.9
Foreign Individuals	7.0	7.0
Foreign Institutions	13.8	3.1
Foreign – Total	20.8	10.1

Source: Qatar Exchange

Fax: +974 444 19578

البنك التجاري للخدمات المالية (ذ.م.م.) ص.ب ٢٣٣٣، الدوحة، قطر هاتف: ٩٧٢٢ ع٩٧٤ + فاكس: ٩٧٧٨ ع٩٤٤ ع٩٧٨+



October 31, 2022

GLOBAL NEWS

- ▶ The US' economy rebounded strongly in the Q3, despite a shrinking trade deficit, but the data overstated the country's economic health because domestic demand was the weakest in two years because of the Federal Reserve's aggressive interest rate hikes. (Source: Reuters)
- Sales of freedom gas in the US are on track to break volume and earnings records in 2022, but the stellar short-term gains for exporters may have long-term implications for the entire US energy sector due to higher natural gas prices. (Source: Reuters)
- The European Union said that it hopes to sign an energy MoU with Argentina soon, as the region seeks to address energy supply issues caused by Ukraine's conflict. (Source: Reuters)
- Germany avoided recession in the Q3 with unexpected growth, but the economy remained choppy as high inflation fueled by a painful energy standoff with Russia surged, according to data. (Source: Reuters)
- The BoJ kept its ultralow interest rates unchanged, bucking a global trend of monetary tightening as it tries to navigate what it sees as a temporary cost of living crisis amid higher commodity prices and a weak JPY. (Source: Mainichi)
- Japan will spend JPY 29.1tn (USD 199bn) as part of an economic package unveiled, which includes measures to alleviate the pain of accelerating inflation and lift the economy out of the doldrums amid COVID-19, Russia's war against Ukraine, and a weaker JPY. (Source: Mainichi)
- According to experts, China is expected to better align domestic economic agendas with the concerns and interests of foreign investors to further unleash the potential of foreign investment for driving highquality development. (Source: China Daily)
- According to a decision made at the State Council executive meeting, China will continue to effectively implement the policy package for economic stabilization, as well as follow-up policies, to further promote economic recovery and growth. (Source: China Daily)
- President Recep Tayyip Erdoan stated that Turkey discovered 540bn cubic meters of natural gas reserves in the Black Sea and that the nation will soon share the joy of good new news in energy. (Source: Daily Sabah)

GCC NEWS

- Azizi Developments, based in the UAE, has announced that it has completed the sale of all units in the Park Avenue I development, as well as 50% of those in Park Avenue II, with several units still to be released within MBR City, Dubai's vibrant and well-connected residential community. (Source: Trade Arabia)
- The UAE Financial Markets Association and the International Capital Market Association have signed a cooperation agreement to strengthen their cooperation and mutual membership, as well as to exchange expertise and information on regulatory developments and international best practices in the financial markets sector. (Source: Zawya)
- In the Q3-22, the Dubai Electricity and Water Authority will commission 389 11kV substations in Dubai. This is part of its efforts to provide cutting-edge infrastructure that meets the highest international standards. (Source: Emirates News Agency)
- Dubai Future Labs, the applied research and development lab of the Dubai Future Foundation, showcased its innovations at the International Conference on Intelligent Robots and Systems 2022 in Kyoto, Japan. (Source: Trade Arabia)
- Kanoo Energy will be exhibiting a variety of sustainable technological innovations that are accelerating the growing demand for energy

- transition at the annual Abu Dhabi International Petroleum Exhibition and Conference 2022. (Source: Khaleej Times)
- Borouge, an Abu Dhabi-based major petrochemical company, reported a 13.5% increase in revenue for the 9M-22 to USD 5.13bn, primarily due to increased sales volumes. (Source: Trade Arabia)
- The Tourism Development Fund of Saudi Arabia has signed an SAR 644mn (USD 175.3mn) financing agreement with Dana Bay Tourism Company to develop a mixed-use beach resort project in the kingdom's Eastern Province that will feature luxurious villas managed by IHG. (Source: Trade Arabia)
- After investing up to USD 1.5bn in the Swiss bank to take a 9.9% stake, Saudi National Bank said it has no plans to take board seats in Credit Suisse but is open-minded about it if things change. (Source: Arab News)
- According to the economy minister, Saudi Arabia will have an industrial base that is compatible with all the requirements of the fourth industrial revolution as the Kingdom increases its efforts to transition away from oil as a major source of income. (Source: Arab News)
- ACWA Power of Saudi Arabia has signed an initial agreement with the European Bank for Reconstruction and Development to finance longterm infrastructure projects. (Source: Arab Times)
- ▶ Hotpack Global, the global leader in disposable food packaging products based in the UAE, has opened its fourth sales center in Oman and its 47th in the Middle East. The new showroom reflects the company's global vision of becoming the food packaging industry's brand leader by 2030. (Source: Zawya)
- Siemens is collaborating with OTE Group, one of Oman's largest business houses, to deliver industry-leading electric vehicle chargers to help accelerate the Sultanate's adoption of EVs and transition to a sustainable future. (Source: Zawya)
- Bahrain (KFH-Bahrain) announced the signing of an agreement with the kingdom's Eskan Bank to provide financing solutions for eligible Bahraini citizens as part of the new Tas'heel and Mazaya housing financing schemes. (Source: Trade Arabia)
- Edamah, Bahrain's sovereign wealth fund Mumtalakat Holding's real estate arm, has broken ground on its new Sitra Logistics Park, a worldclass warehousing facility that will serve the kingdom's logistics industry. (Source: Trade Arabia)
- Despite the drop in oil prices from more than USD 120 per barrel to USD 92 per barrel, positive indicators continue to dominate the performance of the state's general budget. It is 37.5% higher than the break-even price in the budget for 2022/2023. (Source: Arab Times)

QATAR NEWS

- Korea will investigate ways to expand its trade and investment footprint in Qatar, which has a strong and stable business environment, according to the Director of the Korea Trade Investment Promotion Agency. (Source: The Peninsula)
- ConocoPhillips has been named as QatarEnergy's third and final international partner in the North Field South expansion project, which includes two LNG mega trains with a combined capacity of 16mn tons per year. (Source: The Peninsula)
- Qatari investors are encouraged to invest in Finland because the Qatari market welcomes Finnish firms and Qatari businessmen are eager to learn about the investment opportunities available in Finland. (Source: The Peninsula)
- A cluster project led by Texas A&M University at Qatar, aims to build a comprehensive national resilience framework. It will bring together stakeholders from various critical sectors and society to work collaboratively toward the common goal of improving Qatar's capacity to prepare for emergencies and disasters. (Source: Zawya)

Commercial Bank Financial Services (L.L.C.)
PO Box 3232, Doha, State of Qatar
Tel: +974 4449 5522
Fax: +974 444 19578

البنك التجاري للخدمات المالية (ذ.م.م.) ص.ب ٢٣٧٣، الدوحة، قطر هاتف: ٩٥٥٢ ع٩٧٤+ فاكس: ٩٧٧٨ ع٩٧٤ ع٩٧٨+



October 31, 2022

FX RATES

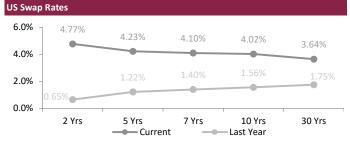
Currencies	Value	Currencies	Value
EUR/USD	0.9993	USD/QAR	3.6415
USD/JPY	147.4500	EUR/QAR	3.6390
GBP/USD	1.1640	JPY/QAR	0.0247
USD/CHF	0.9961	GBP/QAR	4.2387
USD/CAD	1.3600	CHF/QAR	3.6558
AUD/USD	0.6411	CAD/QAR	2.6776
NZD/USD	0.5813	AUD/QAR	2.3346
USD/INR	81.7610	INR/QAR	0.0445
USD/TRY	18.5813	TRY/QAR	0.1960
USD/ZAR	18.1062	ZAR/QAR	0.2011
USD/BRL	5.2949	BRL/QAR	0.6877

Source: Refinitiv Eikon

INTERBANK OFFERING & US SWAP RATES

Duration	Overnight	1 Week	1 Month	3 Month	1 Year
LIBOR	3.06	0.08	3.77	4.44	5.37
EURIBOR	(0.65)	0.95	1.21	1.64	2.57
QAIBOR	2.25	2.25	2.35	2.45	2.75
SAIBOR	4.16	4.02	4.87	5.78	6.33
EIBOR	3.13	3.21	3.64	4.10	4.74
BMIBOR	3.87	4.08	4.81	5.22	6.22
KIBOR	1.88	2.63	2.81	3.25	3.94

Source: Refinitiv Eikon



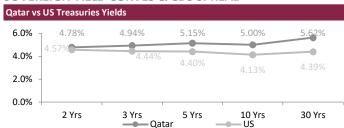
Source: Refinitiv Eikon

FX Commentary

The USD stabilized in early European trade Friday ahead of the release of key inflation data, the greenback was under pressure this week ahead of the Federal Reserve's Nov. 1-2 policy setting meeting. The US Dollar up 0.2% at 110.75.

The EUR/USD traded up 0.01% at 0.9963 pushing close to parity after sharp losses overnight as the ECB hinted at a less aggressive pace of rate hikes. The GBP/USD went up 0.4% at 1.1610. The USD/JPY traded up 0.8% at 147.45 after the BOJ left unchanged its -0.1% target for short-term interest rates. The USD/CNY traded up 0.4% at 7.2499 as China introduced new COVID measures, increasing uncertainty over the extent of its recovery. The USD/CAD went up 0.3% at 1.3600. The risk-sensitive AUD/USD traded down 0.6% at 0.6411 and the NZD/USD traded down 0.2% at 0.5813.

SOVEREIGN YIELD CURVES & CDS SPREAD



Source: Refinitiv Eikon, Investing.com

5 Years CDS	Spread	6M Change
US	27.5	12.2
UK	28.0	14.9
Germany	26.2	13.2
France	32.4	8.9
Italy	149.1	31.8
Greece	175.7	33.8
Russia	12,840.2	6,447.9
Japan	30.2	11.7

5 Years CDS	Spread 6N	I Change
Turkey	657.6	44.9
Brazil	280.2	47.3
Egypt	1,020.2	278.4
Abu Dhabi	59.8	4.6
Bahrain	282.5	(10.6)
Dubai	119.8	19.8
Qatar	59.8	(0.4)
Saudi Arahia	69.7	16.6

Source: Refinitiv Eikon, worldgovernmentbonds.com

ECONOMIC CALENDAR

Time	Country	Event	Period	Survey	Prior
13:00	Euro Zone	HICP Flash YoY	Oct	10.2%	9.9%
13:00	Euro Zone	HICP-X F,E,A&T Flash YoY	Oct	4.9%	4.8%
13:00	Euro Zone	HICP-X F, E, A, T Flash MoM	Oct	NA	1.00%
13:00	Euro Zone	GDP Flash Prelim YoY	Q3	2.1%	4.1%
13:00	Euro Zone	GDP Flash Prelim QoQ	Q3	0.2%	0.8%
03:30	Japan	JibunBK Mfg PMI Final SA	Oct	NA	50.7
09:00	Russia	S&P Global Mfg PMI	Oct	NA	52.0
10:00	UK	Nationwide house price mom	Oct	NA	0.0%
10:00	UK	Nationwide house price yoy	Oct	NA	9.5%
12:30	UK	BOE Consumer Credit	Sep	0.978B	1.077bn
12:30	UK	Mortgage Lending	Sep	NA	6.136bn
Source: Ref	initiv Eikon				

GCC COMPANY RESULTS

000 001111 71111 11200						
Company Name	Revenues (mn)	YoY (%)	QoQ (%)	Net Profit (mn)	YoY (%)	QoQ (%)
Savola Group Co	7072.4	16.9	2.7	NA	NA	NA

Source: Refinitiv Eikon; Note: All figures are in local currency

البنك التجاري للخدمات المالية (ذ.م.م.) ص.ب ٢٣٣٣، الدوحة، قطر هاتف: ٩٧٤ ع٩٧٤ + فاكس: ٩٧٧٨ ع٩٧٤ +



October 31, 2022

QSE MAIN FINANCIAL INDICATORS (as on 30th October 2022)

Company (%)		Dividend Yield	P/B Ratio	P/E Ratio	EPS	BV/Share	Stock Price	
ORB	Company	(%)		(x)	(QR)			Company
Comm. Bank of Cytarr 2.65 1.01 1.225 0.50 5.95 6.14 1.226 1.026 1	QNB					• • • •		QNB
Comm. Bank of Cytarr 2.65 1.01 1.225 0.50 5.95 6.14 1.226 1.026 1	Qatar Islamic Bank	2.38	2.17	15.52	1.42	10.47	24.20	المصرف
Ahil Bank 3,57 1,31 14,89 0,27 2,89 4,00 التولي التولى 11.11 1 1 1 1 1 1 1 1 1 1 1 1 1 1 1 1	Comm. Bank of Qatar	2.65	1.01	12.25	0.50	5.95	6.14	
المدال العالمة العالم	Doha Bank	3.41	0.48	9.17	0.23	4.60	2.20	بنك الدوحة
المدال العالمة العالم	Ahli Bank	3.57	1.31	14.89	0.27	2.89	4.00	الاهلى
Rayan (4.42 1.48 26.23 0.22 3.20 3.85 (كاركار) (Zhatr First Bank (GPC) 0.00 1.29 6.57 0.20 0.72 1.24 (GPC Lyb) National Leasing 0.00 0.67 45.30 0.04 1.35 0.91 5.91 5.91 5.91 5.91 5.91 5.91 5.91 5	Intl. Islamic Bank	3.30	1.92	17.92	0.59	5.75	11.33	
National Leasing 0.00 0.67 45.30 -0.04 1.35 0.91 51-91	Rayan	4.42	1.48	26.23	0.22	3.20	3.85	الريان
العادة 0.00 1.40 42.71 0.10 2.59 1.65 34.75 1.67	Qatar First Bank (QFC)	0.00	1.29	6.57	0.20	0.72	1.24	الأول QFC
מוצרים (1958 1.55 0.73 1.21.29 0.02 0.93 0.64 1.55 1.59 1.50 1.	National Leasing	0.00	0.67	45.30	-0.04	1.35	0.91	الاجارة
Imma	Dlala	0.00	1.40	42.71	0.10	2.59	1.65	دلالة
Banks Financial Services 2.96 1.59 14.83 0.69 4.73 1.75	Qatar Oman	1.55	0.73	121.29	0.02	0.93	0.64	قطروعمان
Zad Holding Company 3.54 3.50 26.42 0.69 5.60 17.55 1.52 Oatar German Co. Med 0.00 5.10 10.40.41 0.01 2.82 1.52 Halfwill Ling James International 0.00 0.57 19.27 0.05 1.36 0.79 Public Medicare 3.55 1.88 23.69 0.28 3.66 6.66 6.66 Image Company 1.74 1.57 87.09 0.03 2.24 3.45 5.61 Cinema 1.74 1.57 87.09 0.03 2.24 3.45 5.75 1.70 0.75 1.70 0.75 1.72 2.75 1.70 0.78 1.99 9.99 1.93 1.93 1.93 1.93 1.93 1.93 1.93 1.93 1.93 1.93 1.93 1.93 1.93 1.93 1.93 1.93 1.93 1.04 3.56 3 0.07 1.19 1.64 1.04 1.04 1.04 <td< td=""><td>Inma</td><td>0.92</td><td>2.05</td><td>27.92</td><td>0.11</td><td>2.57</td><td>5.50</td><td>إنماء</td></td<>	Inma	0.92	2.05	27.92	0.11	2.57	5.50	إنماء
الطبية المراجعة المعادلة المع	Banks & Financial Services	2.96	1.59	14.83	0.69	4.73		البنوك والخدمات المالية
Salam International 0.00 0.57 19.27 0.05 1.36 0.79 1.36 0.79 1.36 1.36 0.79 1.36	Zad Holding Company	3.54	3.50	26.42	0.69	5.60	17.55	زاد
الرغاباتُ	Qatar German Co. Med	0.00	5.10	140.41	0.01	0.28	1.52	الطبية
Cinema 1.74 1.57 87.09 0.03 2.24 3.45 السينيا (Stafe Fuel 4.03 2.06 18.01 0.98 9.09 18.95 3.45 (Execution of the control of the cont	Salam International	0.00	0.57	19.27	0.05	1.36	0.79	السلام
المعادلة العالم ال	Medicare	3.55	1.88	23.69	0.28	3.66	6.86	الرعاية
المرابع المرا	Cinema	1.74	1.57	87.09	0.03	2.24	3.45	
المرابع المرا	Qatar Fuel	4.03	2.06	18.01	0.98	9.09	18.95	قطر للوقود
المراقب المعادلة الم	Widam	0.00	1.88	0.00	-0.37	1.54	2.75	
المراقب المعادلة الم	Mannai Corp.	4.07	2.73	126.52	0.61	4.81	7.80	مجمع المناعي
Consumer Goods & Services 3.87 1.93 19.38 0.34 3.50 3.53 Lixed Manf. Co. 3.40 0.95 9.40 0.29 3.57 3.53 3.53 Lixed Manf. Co. 3.64 0.97 13.05 0.34 4.67 4.56 4.56 1.64 1.64 1.64 1.64 1.64 1.64 1.64 1.64 1.64 1.64 1.64 1.64 1.62 <	Al Meera	5.23	2.24	17.90	0.98	7.75	17.02	
المنافرة العلم المنافرة المنا	Baladna	3.33	1.40	35.63	0.07	1.19	1.64	
National Cement Co. 6.54 0.97 13.05 0.34 4.67 4.56 1.0 Industries Qatar 6.31 2.34 9.98 1.34 6.53 15.67 1.567 1.567 Column	Consumer Goods & Services	3.87	1.93	19.38	0.34	3.50		الخدمات والسلع الاستهلاكية
Industries Qatar 6.31 2.34 9.98 1.34 6.53 15.67 المستثمرية 1.56 1.567 1	Ind. Manf. Co.	3.40	0.95	9.40	0.29	3.57	3.53	التحويلية
The Investors 0.00 1.44 29.07 0.03 0.92 1.83 1.81 1.82 1.83 1.74 18.19 1.83 1.74 18.19 1.84 1	National Cement Co.	6.54	0.97	13.05	0.34	4.67	4.56	الاسمنت
The Investors 0.00 1.44 29.07 0.03 0.92 1.83 1.81 1.82 1.83 1.74 18.19 1.83 1.74 18.19 1.84 1	Industries Qatar	6.31	2.34	9.98	1.34	6.53	15.67	صناعات قطر
Aamal 4.35 0.91 20.08 0.05 1.25 1.13 آلامل الخليج الدولية Gulf International 0.00 0.98 12.39 0.03 1.75 1.86 العالم الخليج الدولية Mesaieed 4.89 1.66 15.06 0.15 1.36 2.27 Investment Holding 0.00 1.44 29.07 0.03 0.92 1.83 1.81 Investment Holding 0.00 1.44 29.07 0.03 0.92 1.83 1.16 6.07 1.18 1.15 0.37 2.63 1.16 1.14 1.64 2.07 2.03 2.09 1.83 1.15 0.37 2.63 2.09 1.25 1.30 1.15 0.37 2.63 2.00 2.15 2.04 2.05 1.01 1.01 1.01 3.40 2.15 2.01 2.02 2.03 2.09 9.02 1.02 2.02 2.03 2.09 9.03 1.12 4.01 2.01 2.02 2.09 2.03 2.07 2.05 <td></td> <td></td> <td></td> <td></td> <td>0.03</td> <td></td> <td></td> <td>المستثمرين</td>					0.03			المستثمرين
Gulf International 0.00 0.98 12.39 0.03 1.75 1.86 الخليج الدولية Mesaieed 4.89 1.66 15.06 0.15 1.36 2.27 1.83 Investment Holding 0.00 1.44 29.07 0.03 0.92 1.83 GAMCO 4.89 1.36 8.17 0.15 1.14 1.64 1.66 Industrials 5.47 1.83 11.15 0.37 2.63 1.76 1.77 1.76 1.77 1.78 1.77 1.78 1.77 1.78	Electricity & Water	4.45	1.37	12.98	1.33	10.74	18.19	كهرياء وماء
Mesaieed 4.89 1.66 15.06 0.15 1.36 2.27 Investment Holding 0.00 1.44 29.07 0.03 0.92 1.83 3.83 Investment Holding 0.00 1.44 29.07 0.03 0.92 1.83 3.83 IndCo 4.89 1.36 8.17 0.15 1.14 1.64 1.64 Industrials 5.47 1.83 11.15 0.37 2.63 1.66 1.60 Gatar Insurance 4.65 0.77 11.98 0.16 3.40 2.15 2.61 Doha Insurance 5.93 0.89 11.24 0.15 2.38 2.09 1.66 General Insurance 0.00 0.32 26.11 0.11 5.86 1.87 1.81 Islamic Insurance 0.00 0.32 26.11 0.11 5.86 1.87 2.75 1.30 17.52 0.16 2.07 2.75 2.83 8.75 2.83 8.75 2.83 8.75 2.83 8.75 2.83 8.75 2.83 8.75 2.83 8.75 2.83 8.75 2.83 8.75 2.83 8.75 2.83 8.75 2.83 8.75 2.83	•	4.35	0.91	20.08	0.05	1.25		- 19
Mesaieed 4.89 1.66 15.06 0.15 1.36 2.27 Investment Holding 0.00 1.44 29.07 0.03 0.92 1.83 2.27 Investment Holding 0.00 1.44 29.07 0.03 0.92 1.83 1.83 1.15 0.15 1.14 1.64 1.64 3.02 1.14 1.64 1.64 3.02 1.14 1.64 3.02 1.14 1.64 3.02 1.14 1.64 3.02 1.66 3.40 2.15 3.02	Gulf International	0.00		12.39	0.03	1.75	1.86	
المكود ا	Mesaieed	4.89	1.66	15.06	0.15	1.36	2.27	
المكود ا	Investment Holding	0.00	1.44					استثمار القابضة
Industrials 5.47 1.83 11.15 0.37 2.63 Qatar Insurance 4.65 0.77 11.98 0.16 3.40 2.15 Doha Insurance 5.93 0.89 11.24 0.15 2.38 2.09 General Insurance 0.00 0.32 26.11 0.11 5.86 1.87 Islamic Insurance 0.00 0.32 26.11 0.11 5.86 1.87 Islamic Insurance 2.75 1.30 17.52 0.16 2.07 2.75 Islamic Insurance 4.57 3.16 13.15 0.57 2.83 8.75 QLM 4.36 3.39 19.08 0.30 1.77 5.16 0.16 LVM 4.36 3.39 19.08 0.30 1.77 5.16 0.1 1.1 1.44 0.1 1.1 1.44 0.1 1.1 1.4 0.1 1.1 1.4 0.1 1.1 1.4 0.1 1.1 1.4 0.1	•	4.89	1.36		0.15		1.64	قامكو
Doha Insurance 5.93 0.89 11.24 0.15 2.38 2.09 11.24 1.26 1.27 1.27 1.24 1.24 1.25 1.28 1.27 1.27 1.24 1.24 1.25 1.27 1.27 1.24 1.24 1.25 1.27 1.24 1.25 1.27 1.24 1.25 1.27 1.24 1.25 1.25 1.24 1.25 1	Industrials							الصناعات
General Insurance 0.00 0.32 26.11 0.11 5.86 1.87 العامة Alkhaleej Takaful 2.75 1.30 17.52 0.16 2.07 2.75 2.75 Islamic Insurance 4.57 3.16 13.15 0.57 2.83 8.75 8.75 QLM 4.36 3.39 19.08 0.30 1.77 5.16 5.16 QLM 4.36 3.39 19.08 0.30 1.77 5.16 5.16 United Dev. Company 3.86 0.46 14.36 0.09 3.11 1.44 1.44 Inited Dev. Company 3.86 0.46 14.36 0.09 3.11 1.44 1.44 Barwa 5.12 0.63 11.83 0.29 5.36 3.41 3.41 1.60 Inited Dev. Company 3.86 0.46 14.83 0.29 5.36 3.41 3.41 3.41 1.60 Barwa 5.12 0.63 11.83 0.29 5.36 3.41 3.41 3.61 3.61 3.61 3.61 3.61 3.61 3.61 3.61 3.61 3.61 3.61 3.61 3.61 3.61 3.61 3.61 3.61 <	Qatar Insurance	4.65	0.77	11.98	0.16	3.40	2.15	قطر
General Insurance 0.00 0.32 26.11 0.11 5.86 1.87 العامة Alkhaleej Takaful 2.75 1.30 17.52 0.16 2.07 2.75 2.75 Islamic Insurance 4.57 3.16 13.15 0.57 2.83 8.75 8.75 QLM 4.36 3.39 19.08 0.30 1.77 5.16	Doha Insurance	5.93	0.89	11.24	0.15	2.38	2.09	الدوحة
الأساركمية العلاقة ال	General Insurance	0.00	0.32	26.11	0.11	5.86	1.87	-
الأسلامية العلمية الع	Alkhaleei Takaful	2.75	1.30	17.52	0.16	2.07	2.75	الخليج التكافلي
التأمين البتامين البتامين المتحدة للتأمين المتحدة للتأمين المتحدة للتأمين المتحدة للتأمين المتحدة للتأمين المتحدة للتنمية المتحدة المتحددة ال	Islamic Insurance	4.57	3.16	13.15	0.57	2.83	8.75	
التأمين البتامين البتامين المتحدة للتأمين المتحدة للتأمين المتحدة للتأمين المتحدة للتأمين المتحدة للتأمين المتحدة للتنمية المتحدة المتحددة ال	QLM	4.36	3.39	19.08	0.30	1.77	5.16	كيو إل إم
المتحدة للتنمية على المتحدة للتنمية على المتحدة للتنمية على المتحدة للتنمية المتحدة للتنمية على المتحدة المتحددة المتحدد	Insurance	4.61	0.80	0.00	0.22	2.47		
Barwa 5.12 0.63 11.83 0.29 5.36 3.41 9.4 Ezdan Holding 0.00 0.97 220.54 0.00 1.22 1.24 1.24 Mazaya 0.00 0.98 0.00 -0.21 0.85 0.85 0.85 Meal Estate 3.76 0.60 14.65 0.04 1.86 0.00 0.00 Ooredoo 3.23 1.25 10.43 0.01 6.63 9.30 Ooredoo Vodafone Qatar 3.65 1.51 15.28 0.08 1.09 1.67 0.00 1.00 Telecoms 3.33 1.43 11.30 0.19 3.47 0.01 0.00 1.01 0.00 1.01 0.00 1.01 0.00 0.							1.44	
Ezdan Holding 0.00 0.97 220.54 0.00 1.22 1.24 1.24 Mazaya 0.00 0.98 0.00 -0.21 0.85 0.85 0.85 Real Estate 3.76 0.60 14.65 0.04 1.86 0.01 0.63 9.30 Ocredoo Vodedoo 3.23 1.25 10.43 0.01 6.63 9.30 Ocredoo Vodafone Qatar 3.65 1.51 15.28 0.08 1.09 1.67 1.67 1.62 Telecoms 3.33 1.43 11.30 0.19 3.47 1.04 1.04 1.04 1.04 1.04 1.04 1.04 1.04 1.04 1.04 1.04 1.04 1.05 1.04 1.04 1.05 1.04 1.04 1.05 1.04 1.04 1.05 1.04 1.04 1.05 1.04 1.05 1.04 1.04 1.05 1.04 1.05 1.04 1.05 1.04 1.05 1.04 1.05 1.04 1.05 1.04 1.05 1.05 1.05 1.05 1.05 1.05 1.05 1.05 1.05 1.05 1.05 1.05 1.05 1.05 1.05 1.05 <	. ,				0.29	5.36	3.41	يروة
Mazaya 0.00 0.98 0.00 -0.21 0.85 0.85 0.85 Real Estate 3.76 0.60 14.65 0.04 1.86 9.30 Ooredoo Ooredoo 3.23 1.25 10.43 0.01 6.63 9.30 Ooredoo Vodafone Qatar 3.65 1.51 15.28 0.08 1.09 1.67 <td>Ezdan Holding</td> <td></td> <td></td> <td></td> <td></td> <td></td> <td></td> <td></td>	Ezdan Holding							
Real Estate 3.76 0.60 14.65 0.04 1.86 1.86 Ooredoo 3.23 1.25 10.43 0.01 6.63 9.30 Ooredoo Vodafone Qatar 3.65 1.51 15.28 0.08 1.09 1.67 1.67 Vodafone Qatar 3.33 1.43 11.30 0.19 3.47 1.10 1.	•	0.00			-0.21	0.85	0.85	
Ooredoo 3.23 1.25 10.43 0.01 6.63 9.30 Ooredoo Vodafone Qatar 3.65 1.51 15.28 0.08 1.09 1.67 9.30 Ooredoo Vodafone Qatar 3.33 1.43 11.30 0.19 3.47 1.04 1.05 1.04 1.04 1.04 1.05 1.04 1.05 1.05 1.06 1.08 3.53 4.25 4.25 0.34 1.05 1.06 1.06 1.08 3.53 4.05 4.05 1.06 1.06 1.05 1.06					0.04			العقارات
Vodafone Qatar 3.65 1.51 15.28 0.08 1.09 1.67 1.67 Telecoms 3.33 1.43 11.30 0.19 3.47 1.04 1.05 Qatar Navigation 2.86 0.72 12.57 0.64 12.96 10.18 10.18 Gulf warehousing Co 2.35 1.15 10.61 0.38 3.53 4.25 4.05 Nakilat 2.96 2.05 15.10 0.24 1.58 4.05 4.05 Transportation 2.89 1.32 13.89 0.32 3.52							9.30	
Telecoms 3.33 1.43 11.30 0.19 3.47 3.47 Qatar Navigation 2.86 0.72 12.57 0.64 12.96 10.18 Gulf warehousing Co 2.35 1.15 10.61 0.38 3.53 4.25 Nakilat 2.96 2.05 15.10 0.24 1.58 4.05 Transportation 2.89 1.32 13.89 0.32 3.52								
Qatar Navigation 2.86 0.72 12.57 0.64 12.96 10.18 Gulf warehousing Co 2.35 1.15 10.61 0.38 3.53 4.25 Nakilat 2.96 2.05 15.10 0.24 1.58 4.05 Transportation 2.89 1.32 13.89 0.32 3.52								
Gulf warehousing Co 2.35 1.15 10.61 0.38 3.53 4.25 Nakilat 2.96 2.05 15.10 0.24 1.58 4.05 Transportation 2.89 1.32 13.89 0.32 3.52							10.18	
Nakilat 2.96 2.05 15.10 0.24 1.58 4.05 Transportation 2.89 1.32 13.89 0.32 3.52	•							
Transportation 2.89 1.32 13.89 0.32 3.52	Ü							
	Market	2.73	2.17	18.77	0.31	2.71		

Source: Refinitiv Eikon; Note: The above-mentioned indicators were calculated according to the latest reliable financial data.

DISCLAIMER

It is understood that any opinions expressed by Commercial Bank Financial Services or its affiliates as to the commentary, market information, and future direction of prices of specific securities reflects the views of the individual analyst who issued them, and not necessarily represent the views of Commercial Bank Financial Services or its affiliates in any way. In no event shall CBFS or its affiliates have any liability for any direct or indirect losses incurred in connection with any decision made, action or inaction taken by any party in reliance upon the information provided in this materials or for any delays, inaccuracies, errors in, or omissions of the said information.



Contact: Commercial Bank Financial Services Dealing Room +974 - 44495050 www.cbfin.ga